Abbotts AnnParish Profile



2021

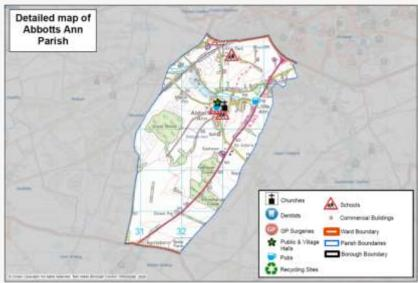




Abbotts Ann Parish Profile

This profile provides a summary of the latest available information on the demographic make-up of the parish of Abbotts Ann within Test Valley. It looks at information on topics such as the population structure, economic, housing, health and educational information for the parish.

Abbotts Ann is one of the Test Valley's fifty-nine parishes. It has an area of **1281.75** hectares which represents **2.04**% of the total area of Test Valley; in terms of size, **Abbotts Ann** is Test **fifteenth largest** parish. The parish's population is **1,331** and its population density is **1.02** people per hectare, which is lower than the borough's average population density of **2.10** people per hectare.



Elected Representatives

Hampshire County Councillor

Councillor David Drew

Division: Test Valley Central Email: david.drew@hants.gov.uk Telephone: 07738 289902

Test Valley Borough Councillor

Councillor David Coole

Ward: Anna

Email: cllrdcoole@testvalley.gov.uk

Telephone: 07976 565470



Ward: Anna

Email: cllrmflood@testvalley.gov.uk

Telephone: 01264 710790

Abbotts Ann Parish Council

Chairman: Councillor Andrew Jordan Email: cllrandyjordan@outlook.com

Telephone: 07815 040401

Clerk: Clare Cotterell

Email: abbottsannparishcouncil@gmail.com

Telephone: 01264 782869

Census Data

Some of the data used in this profile is taken from the 2011 Census; where this is the case, this is clearly labelled. Though this data is from several years ago, the breadth and volume of information the Census collects means it remains a valuable source of data and a reasonable indication of current trends.

Additionally, the boundaries of Abbotts Ann were redrawn by the Local Government Boundary Commission for England (LGBCE) review in 2017, meaning that the then north-east of the parish (around Burghclere Down) became part of neighbouring Andover. At the Census, this area represented a sizable portion of Abbotts Ann's population. As such, this information has been included on a 'best fit' basis, it's not an exact representation of Abbotts Ann but provides as good an indication as is currently feasible. Data from the 2021 Census, which will be reflective of the new boundaries, will be released by the Office for National Statistics in 2022/3. When this happens, this profile will be updated and circulated to Councillors.

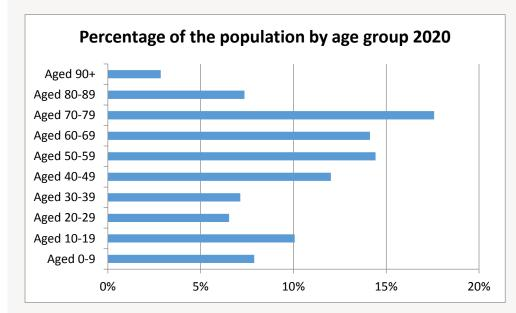
Population



1,331Population 2020



1,255
Estimated population in 2027





0.99% of Test Valley's population

Age breakdown

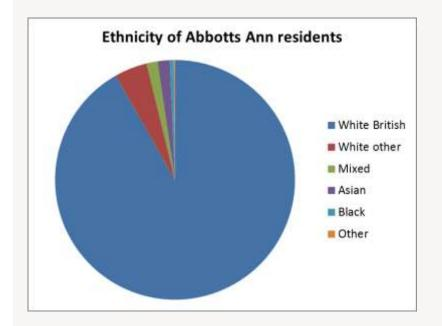
At 18.0% Abbotts Ann has a smaller percentage of **young people** (aged 0-19) than the borough average of 22.8%. By 2027, the proportion of young people will decrease to 16.9%, and will then be 6.1% lower than the borough average. At 13.7%, Abbotts Ann has a smaller percentage of **young adults** (aged 20-39) than the borough average of 19.9%. The proportion of young adults living in the parish is expected to increase by 0.1% between 2020 and 2027, compared to a fall of 1.2% across the borough.

Middle aged residents (aged 40-69) constitute 40.6% of Abbotts Ann's population, which is slightly higher than the borough average of 40.2%. This is forecast to decrease to 37.9% by 2027, 1.7% below the borough average. At 27.8%, Abbotts Ann has a significantly higher percentage of those aged 70 and over, 10.6% above the borough average. By 2027 this percentage is forecast to increase by 3.6%, a faster rate than the forecast increase for the borough as a whole of 1.5%.

Population Data

This population data is taken from the Small Area Population Forecasts (SAPF), provided by Hampshire County Council. Further information on this is available online at: https://www.hants.gov.uk/landplanningandenvironment/facts-figures/population/estimates-forecasts.

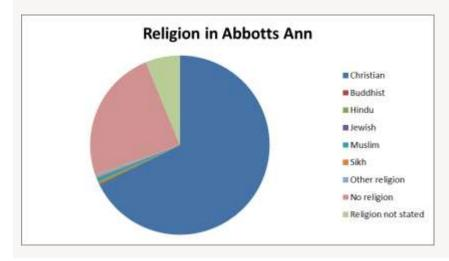
Ethnicity



White British	White other	Mixed/multiple ethnic groups	Asian	Black	Other
91.8%	4.4%	1.5%	1.6%	0.5%	0.2%

The graph shows the ethnic groups within Abbotts Ann by percentage. In the 2011 Census, 91.8% of Abbotts Ann's population identified as White British. This is below the borough average of 93.1%. Abbotts Ann's level of ethnic diversity is lower than England as a whole, where only 79.8% of the population are White British.

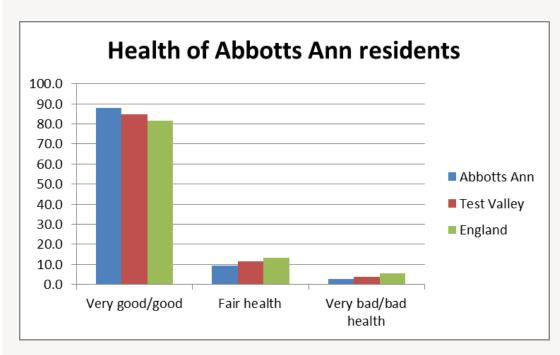
Religion



Christian	Buddhist	Hindu	Jewish	Muslim	Sikh	Other religion	No religion	Religion not stated
67.7%	0.2%	0.4%	0.0%	0.8%	0.2%	0.4%	24.2%	6.2%

At the 2011 Census, the majority of Abbotts Ann residents (67.7%) classify themselves as Christian, which is higher than the borough average of 65.7% and the English average of 59.8%. The next largest group are those that say they have no religion (24.2%), which is lower than both the Test Valley average (25.1%) and the English average (27.7%). Of those groups that do adhere to a religion, Islam is the second largest group at 0.8%, this is 4.2% lower than the equivalent figure for England.

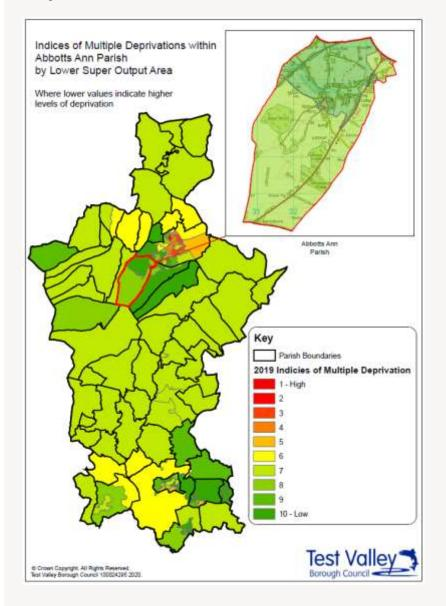
Health



At the 2011 Census, 87.9% of residents in Abbotts Ann said they felt that they were in very good or good health. This is higher than the average for Test Valley (84.6%) as well as the average for England (81.4%). 2.7% of the population rated their health as bad or very bad, which is lower than both the borough (3.8%) and English averages (5.4%)

1.3% of Abbotts Ann's residents are long term sick or disabled (2011 Census)

Deprivation



The English Index of Multiple Deprivation 2019 is designed to identify areas where communities lack resources and are in need. To do this, seven factors are considered, which are:

- income deprivation;
- employment deprivation;
- education, skills and training deprivation;
- · health deprivation and disability;
- crime;
- barriers to housing and services;
- living environment deprivation.

Areas are scored on each of these factors, and ranked nationally from least deprived to most deprived.

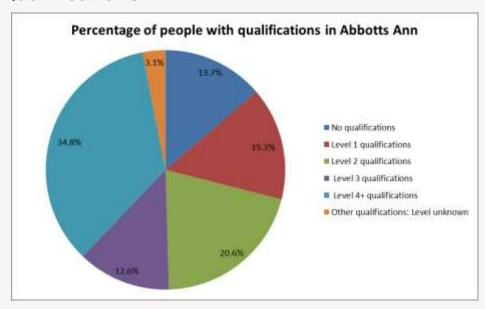
This map shows the deprivation scores for parish of Abbotts Ann against all areas in Test Valley. Of 32,844 areas ranked across the country, the north of Abbotts Ann (as seen in dark green on the map) ranks 30,723th, this puts it in the **10%** of **least deprived** areas in the country. The remainder of the parish ranks 23,229th, placing this area in the top 30% of least deprived areas in the country.

More specifically, all of Abbotts Ann ranks in the top 10% of most deprived areas when it comes to physical proximity of local services.

Further information about the Ministry of Housing, Communities and Local Government 2019 English Indices of Deprivation is available online at: https://www.gov.uk/government/statistics/english-indices-of-deprivation-2019

Education and employment

Qualifications



No qualifications	No academic or professional qualifications.
Laval 4	1+'O' level passes, 1+CSE/GCSE any grades,
Level 1	NVQ level 1, Basic/Essential skills, NVQ Level 1.
	5+'O' level passes, 5+GCSEs (grades A*-C) 1 A
Level 2	level/2-3 AS levels. City and Guilds Craft,
	Apprenticeship, NVQ level 2.
	2+'A' levels, Higher School certificate, NVQ level
Level 3	3, City and Guilds Advanced Craft, BTEC
	National.
	Degree (for example BA, BSc) higher degree (for
	example Master's, PhD, PGCE), NVQ levels 4
Level 4/5	and 5, Qualified Teacher status, Nurse or
	Accountancy. BTEC Higher level.
Other	Level unknown, vocational/work-related
qualification	Qualifications, Foreign qualifications.

The pie chart shows the qualifications gained by Abbotts Ann's residents aged 16-74 years, according to the 2011 Census. 83.3% of people living in Abbotts Ann have at least one GCSE or equivalent qualification, a figure which is higher than the Test Valley average of 77.6%. Additionally, 3.1% of residents have an unknown qualification, which is similar to the borough average. This means that 13.7% of Abbotts Ann residents between 16 and 74 have no academic, vocational or professional qualifications, which is 4.7% lower than the borough average. In addition, 34.8% of Abbotts Ann residents have a level 4 qualification or above, which is equivalent to at least an undergraduate degree. This is higher than the borough average of 30.5%.

Economic Activity

Economic activity (count)

24.5%

75.5%

■ Economically Inactive

■ Economically active

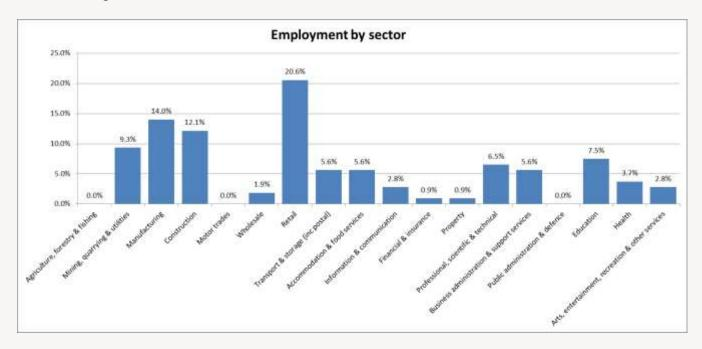
According to the 2011 Census, 75.5% of Abbotts Ann's residents aged 16-74 are economically active, higher than Test Valley as a whole where the figure is 73.4% of residents. This includes people in full-, part- and self-employment, those who are actively seeking a job, and full-time students.

The remaining 24.5% of residents aged 16-74 are economically inactive, compared to 26.6% of Test Valley residents. This includes people who are retired, long-term sick or disabled, or who look after the home and family.

Employment by sector

Following the Local Government Boundary Commission for England (LGBCE) review in 2017, new Ward and Parish boundaries have been introduced in Test Valley. Hence, this information has been produced on a 'best fit' basis, it's not an exact representation of Abbotts Ann but provides as good an indication as is currently feasible.

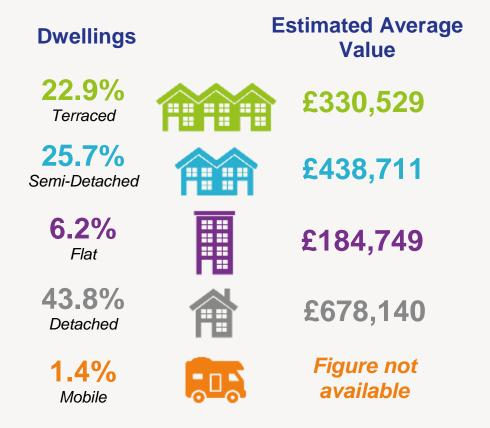
This data is taken from the 2018 UK Business Register and Employment Survey which is produced by the Office for National Statistics (ONS). This dataset relies upon a sample of 85,000 businesses across the country, from which these estimates are modelled. As such, there will be some sampling variability which result in the quality of the estimates deteriorating for smaller geographies. A better indication will be available from the 2021 Census which will be available in 2022/3; once this data is released, this profile will be updated and circulated to Borough and Parish Councillors.



This graph shows the percentage of the workforce by sector, according to the latest Business Register and Employment Survey in 2018. The largest sector employing people in Abbotts Ann is Retail (20.6%) followed by Manufacturing (14.0%) and then by Construction (12.1%).

Properties

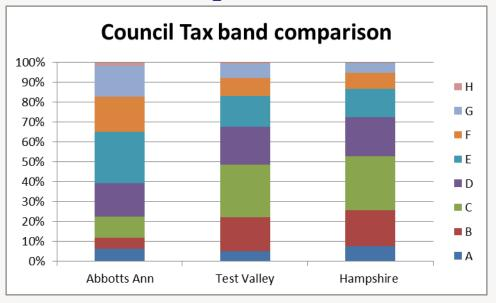
Total number of properties 600

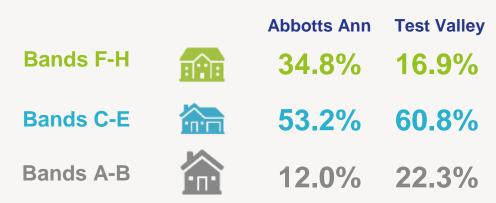


According to Zoopla estimates, the average value of a property in Abbotts Ann in 2021 is £586,207. This is an increase of 12.75% over the past 5 years and makes Abbotts Ann the thirty-sixth most expensive parish in Test Valley.

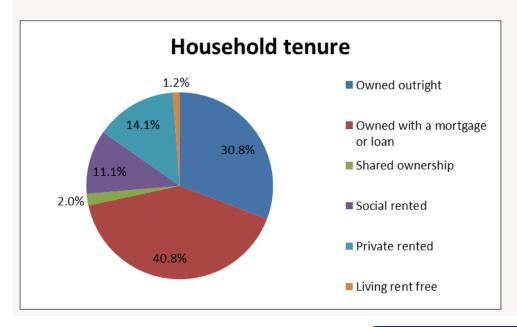
In Hampshire, the average value of a property is £381,137 (a 12% rise in 5 years) whilst in South East England, the average is £424,800 (an 11% rise in 5 years).

Council Tax Bandings





Household Tenure



Household tenure refers to the financial arrangements under which people occupy their homes and is taken from the 2011 Census.

This pie chart depicts the tenure of households in Abbotts Ann. 71.6% of people in Abbotts Ann live in a property which they own outright or with a mortgage or loan. This is higher than both the average for Test Valley, which is 70.3%, and the average for the South East of England, which is 67.6%.

- 11.1% of residents rent their property from a Housing Association, which is lower than the borough average of 14.4%.
- 14.1% of residents privately rent their property; this figure is higher than the borough average of 12.9%.

Community facilities

Within Abbotts Ann there are a range of community facilities including two pubs, a Village Store and Post Office, Bulbery Playing Field, War Memorial Village Hall, and St Mary's Church.

The Parish has a primary school, Abbotts Ann Church of England Primary School. The nearest GP surgeries are located in Andover, where the nearest railway station is also situated.



Community plans

Abbotts Ann has a **Village Design Statement** which was adopted by Test Valley Borough Council in April 2002 as Supplementary Planning Guidance. The design statement provides a description of the natural and man-made features of the village of Abbotts Ann that are regarded by the members of the community as particularly distinctive. The document provides a guide to ensure that future development and change is managed to respect and preserve the character and distinctiveness of the village. It should thus contribute positively to protecting and enhancing the special nature and qualities of the community that is Abbotts Ann today.

The Village Design Statement can be accessed using the following link: https://www.testvalley.gov.uk/planning-and-building/planningpolicy/village-design-statements/abbotts-ann-vds

Details of any community planning exercises your parish is undertaking can be added here. Please get in touch with the Policy Team at the email address below and we will be more than happy to add information at your request.

Test Valley Borough Council – Policy Team

The information in this profile has been prepared by Test Valley Borough Council's Policy Team. If you have any further queries or would like to talk to us about other information you would like to see then please contact one of the Policy Team who will be happy to help:

policyteam@testvalley.gov.uk

Hollie French Senior Policy Officer

James Hill Policy Officer

Halil Coskun Policy Officer

